Ten years of peritoneal dialysis in Andalusia (1999-2008): epidemiologic data, types of treatment, peritonitis, comorbidity and survival in patients, and technique

C. Remón Rodríguez¹, P.L. Quirós Ganga¹, J.M. Gil Cunquero², S. Ros Ruiz³, N. Aresté Fosalba⁴, A. Ruiz Fernández⁵, D. Torán Monserrat⁶, F. Tejuca Marenco⁷, M.J. Espigares Huete⁸, E. Martínez Benavides⁹, L. González Burdiel¹⁰, F. Fernández Girón¹¹, F.J. Guerrero Camacho¹²

Nephrology Department. ¹ Hospital of Puerto Real. Cádiz, Spain. ² Medical-Surgical Hospital of Jaén. Spain ³ Carlos Haya Hospital. Málaga, Spain. ⁴ Virgen Macarena Hospital. Seville, Spain. ⁵ Virgen del Rocío Hospital. Seville, Spain. ⁶ Hospital of Jerez de la Frontera. Cádiz, Spain. ⁷ Puerta del Mar Hospital. Cádiz, Spain. ⁸ San Cecilio Hospital. Granada, Spain. ⁹ Virgen de las Nieves Hospital. Granada, Spain. ¹⁰ Reina Sofía Hospital. Córdoba, Spain. ¹¹ Juan Ramón Jiménez Hospital. Huelva, Spain. ¹² Torrecárdenas Hospital. Almería, Spain Information System for Regional Transplant Coordination in Andalusia (SICATA)

Nefrologia 2010;30(1):46-53

ABSTRACT

In this study we show the results derived from the processing of the data of the Registry of the patients on peritoneal dialysis that initiated renal replacement therapy in Andalucía between January of 1999 and December of 2008. All the information comes from the base of the Registry of Renal Patients of the Andalucia's Health Service. The results show demographic data, distribution by provinces, etiology of the end stage renal disease, reason for election of the peritoneal dialysis, inclusion or not in list of renal transplant, catheter data, withdraws and their causes, and peritonitis data of 2008. We also analyze in the report, from 1999-2008: anual incidence, diabetes, automatic peritoneal dialysis and peritonitis incidence. Finally we have studied patient and technique survival and factors affecting mortality on peritoneal dialysis, the initial comorbid conditions and its impact in the patient's survival.

Key words: Registry peritoneal dialysis. Incidence rate. Prevalence rate. Peritonitis. Patient survival. Technique survival.

Correspondence: César Remón Rodríguez Paseo Marítimo, 2, 8.º B. 11010 Cádiz. Spain. cesarkai@telefonica.net cesar.remon.sspa@juntadeandalucia.es

Diez años de diálisis peritoneal en Andalucía (1999-2008): datos epidemiológicos, tipos de tratamiento, peritonitis, comorbilidad y supervivencia de pacientes y técnica

RESUMEN

En este estudio presentamos todos los resultados derivados del procesamiento de los datos del registro de los pacientes de diálisis peritoneal que iniciaron tratamiento sustitutivo en Andalucía entre enero de 1999 y diciembre de 2008. Toda la información procede del Sistema de Información de la Coordinación Autonómica de Trasplante de Andalucía (SICATA). Se presentan datos demográficos, distribución por provincias, las causas de insuficiencia renal y motivo de elección de la diálisis peritoneal como técnica de tratamiento renal sustitutivo, la situación con respecto al trasplante, datos en relación con el catéter y técnica de diálisis peritoneal, las salidas del programa y sus causas, las peritonitis del año 2008, su evolución y resultado de los cultivos. Presentamos también en el informe datos evolutivos 1999-2008 en cuanto a inclusiones, diabetes, tratamiento con diálisis peritoneal automática e incidencia de peritonitis. Analizamos, por otra parte, la supervivencia global de los pacientes y de la técnica diálisis peritoneal, la comorbilidad al inicio del tratamiento y su impacto en la supervivencia.

Palabras clave: Registro de diálisis peritoneal. Incidencia. Prevalencia. Peritonitis. Supervivencia de los pacientes. Supervivencia técnica

INTRODUCTION

This report presents the results derived from the processing of data from the peritoneal dialysis (PD) module of the Information System for Regional Transplant Coordination in Andalusia (SICATA) of all patients included in this treatment in the period from 1 January 1999 to 31 December 2008.

The aim of this document is to provide relevant epidemiological information relating to PD patients, such as the number of patients treated in the period, demographic data, incident patients, aetiology of renal failure, distribution by age, types of catheter used, PD techniques, situation with respect to renal transplant, rate of peritonitis and germs, and the analysis of overall technique and patient survival, causes of treatment abandonment, comorbidity at onset and its impact on patient survival.

METHODS

Database

All information comes from the Peritoneal Dialysis Module of the Information System for Regional Transplant Coordination in Andalusia (Regional Ministry of Health of Andalusia). Since 1999, comorbidity has been recorded as the presence of the most common risk factors (age, diabetes, cardiovascular disease, neoplastic disease, liver disease, dyslipidemia, etc.). From 2004, the Charlson index¹² has also been included at the start of treatment as a measure of comorbidity.

All hospitals with PD in the Community of Andalusia have participated in the completion of this database:

- Almería: Torrecárdenas Hospital.
- Cádiz: Hospital of Puerto Real. Puerta del Mar Hospital. Hospital of Jerez de la Frontera.
- Córdoba: Reina Sofía Hospital.
- Granada: Virgen de las Nieves Hospital. San Cecilio Hospital.
- Huelva: Juan Ramón Jiménez Hospital.
- Jaén: Medical-Surgical Hospital.
- Málaga: Carlos Haya Hospital.
- Seville: Virgen del Rocío Hospital. Virgen de Macarena Hospital.

Data Processing

This report has been produced with the data from all adult patients (> 14 years old) who began treatment on PD within the period from January 1999 to December 2008, and who have stayed on this technique for more than one month. The treatment population of 2008 has been analysed with respect to the incidence, aetiology and evolution of peritonitis.

The statistical analysis (SPSS.15) has been carried out through the use of: central tendency and dispersion measures (means and standard deviation) for quantitative variables; frequencies for qualitative variables; contingency tables, hypothesis tests, chi squared and Student t-test, determination of relative risks (RR) and confidence intervals (CI) to 95% for inferential statistics; and Kaplan-Meier survival curves and log-rank test for curve comparison. Finally, a multivariate Cox model has been used to adjust risk proportional to the included comorbidities.

RESULTS

Demographic data

The total number of patients included in the technique from 1 January 1999 to 31 December 2008 was 1,173. In the last 5 years, the percentage of incident patients on PD has not changed significantly with respect to other renal replacement treatments (2004: 11.1%; 2005: 10.1%; 2006: 10%; 2007: 10.1%; 2008: 13.1%).

57% are men (n = 669) and 43%, women (n = 504). The average age is 56 years (SD = 17), ranging between 15 and 90 years old. Distribution by age is shown in Figure 1, where we emphasise that 40% of patients start PD in the 61 to 80 age range.

During 2008, 419 patients were treated, and as of 31 December, 318 remained in the program. In that year, 139 new patients started PD in Andalusia, following a gently rising trend in the study period (Figure 2).

Most of patients who begin PD have not had any other previous renal replacement treatment (73.74%, n = 865). Of the 308 remaining patients (26.26%), 286 (24.38% of the

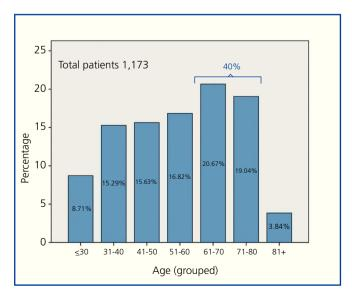


Figure 1. Distribution by age group (1999-2008).

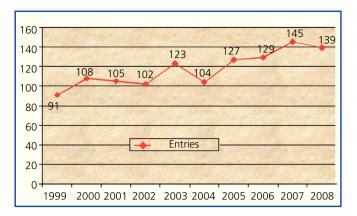


Figure 2. Evolution of annual entrants in the period 1999-2008.

total) transferred from HD. Although this percentage of previous HD may be considered relatively high, only 108 (9.21% of the total) were on this technique for more than 90 days and, therefore, the technique could be considered temporary or preparatory to PD in the 178 remaining patients (15.1% of the total). Finally, it should be pointed out that 22 patients (1.88% of the total who began PD) came from the loss of a previous kidney graft.

The distribution of incident patients on PD by province per million inhabitants in the 1999-2008 period (pat./year/mill.) shows the following data in descending order: Cádiz: 34.5; Jaén: 27.8; Huelva: 16.5; Granada: 14.7; Seville: 14.4; Almería: 12.1; Córdoba and Málaga: 10.5 (Figure 3). The mean in Andalusia is 17.5 pat./year/mill.

Causes of renal failure

Causal nephropathy is shown in Figure 4. Glomerulonephritis and diabetes constitute the primary aetiologies of renal failure in this population, followed by non-filiated causes.

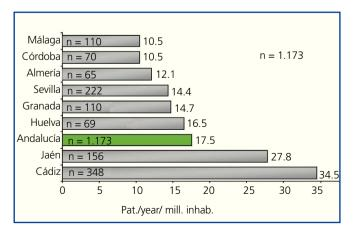


Figure 3. Distribution by province, referring to entries by province per year and million inhabitants.

Reason for selection of peritoneal dialysis

In 82% of patients, PD was freely chosen as renal replacement treatment. The remaining 18% opted for PD for medical reasons, predominantly due to vascular access problems (impossibility or exhaustion) and heart disease (Figure 5).

Transplant situation

33% of patients are included on the renal transplant waiting list. The main cause of exclusion from the list of the remaining 67% is advanced age and age-associated morbidity (Figure 6).

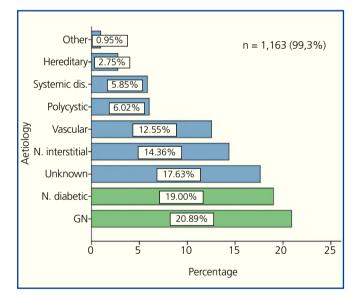


Figure 4. Causal nephropathy (n = 1,163 [99.3%]).

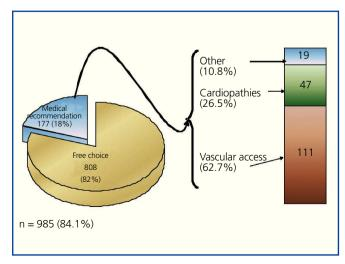


Figure 5. Reason for choosing PD

special article

Catheter and peritoneal dialysis modalities

The most frequently implanted catheter was the Swan-Neck (52.4%), followed by the Tenckhoff straight, two-cuff catheter (25.2%) and single-cuff catheter (9.4%), the Toronto WH (4.6%) and others (8.3%). Implantation was performed surgically in 81% of cases and placement was predominantly paramedial (77.6%).

Continuous ambulatory peritoneal dialysis (CAPD) is the most used PD technique (57.9%). However, in recent years the percentage of patients included in automatic peritoneal dialysis techniques has been increasing considerably, reaching 47.5% of all patients in 2008 (Figure 7).

Peritonitis

This report presents a detailed analysis of peritonitis occurrences during 2008. A total of 170 cases were accounted for in that year, which, calculating the period of exposure to risk, corresponds to a rate of 0.50 episodes/patient/year, or expressed in another way, one peritonitis episode every 24 months. This is similar to the incidence figures of previous years (Figure 8).

Of the 170 peritonitis cases in 2008, a gram-positive germ grew in the culture of 54.6%, gram-negative in 27.6% and fungi in 1.2%. The peritonitis was polymicrobial in 4.8% of cases and no growth was detected (sterile peritonitis) or it was not recorded in 11.8% of cases. Peritonitis occurred with exit-site infection (ESI) in 7 cases (4.8%).

Evolution tended towards cure in the majority of cases (74.4%), relapse in 9.9% and removal of the catheter in 12.2%. In 6 cases the patient died in the following 4 week period (3.5%).

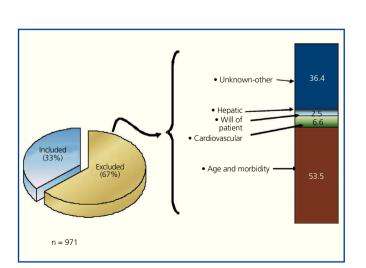


Figure 6. Transplant situation.

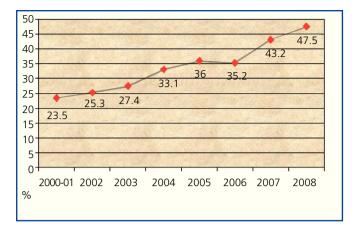


Figure 7. Annual percentage of patients on automatic peritoneal dialysis (APD).

65 patients required hospitalisation due to this reason (45%), with a mean stay of 8.17 days (SD = 8.9 days; range, 1-60).

Causes for abandoning the program in the 1999-2008 period (Figure 9)

The total withdrawals from the PD program in Andalusia during the whole period were 855 patients, meaning that 318 were continuing on the technique as of 31 December 2008. The causes for abandonment were distributed almost equally in one third for patient death (35.6%), one third for kidney transplant (32.6%) and one third for transfer to haemodialysis (30.3%). Finally, 1.5% stopped the treatment due to recovery of kidney function.

Cardiovascular disease is the primary cause of death in patients included in PD in Andalusia (42%), followed by infections (18%).

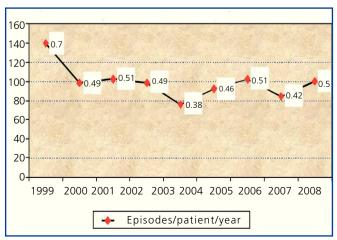


Figure 8. Incidence of peritonitis per year.

special article

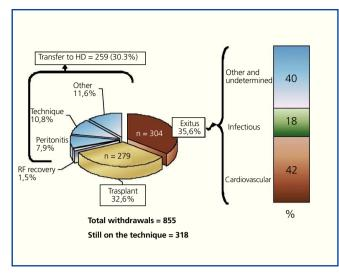


Figure 9. Abandonment of the technique and causes.

Technique and patient survival

An inclusion criterium for the survival (SV) study was having been on the technique for at least one month. Withdrawals due to transplant, recovery of renal function or transfer to haemodialysis were considered follow-up losses, and the episode measured was withdrawal due to death. The overall actuarial survival curve shows the median SV of PD patients in Andalusia at 54 months (survival of 50% at 54 months). The mean is 60 months and 44% survival is observed at 5 years (Figure 10A).

We also calculated the gross annual mortality rate from 2003 to 2007 using the index that relates the deaths in each year to the total population exposed throughout that same year, with the following results: 2003, 10.3%; 2004, 12.2%; 2005, 8.9%; 2006, 7.4%, 2007, 7.1%.

SV of the PD technique (studied episode: transfer to haemodialysis) shows somewhat better results, with a median of 63.5 months and a mean of 67.5 months (Figure 10B).

Risk factors at start of technique and their influence on patient survival

Cardiovascular disease (defined as the presence of one or various of the following conditions: heart failure, ischaemic cardiopathy, cerebral vasculopathy or peripheral arteriopathy) was the most frequent risk factor, being present in 38.4% of patients who started

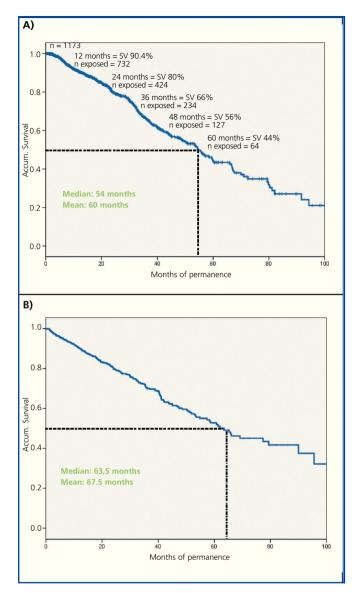


Figure 10. Overall survival of patients (A) and technique (B) in PD in Andalusia. Period 1999-2008.

PD, followed by diabetes mellitus (27%) and age of over 70 years (24.8%). If we analyze the Charlson index (taken in 707 patients; 60.3% of the total) we see that 41.7% have an index of less than 3, while 33.2% have a medium risk, with an index of 4 to 6, and 25% have a high risk (defined as an index of 7 or more) (Table 1).

A bivariate log-rank test was used to study the influence of these risk factors on patient survival: an age of more than 55 years at the start of PD (p < 0.001; Figure 11A), the presence of diabetes mellitus at that time (p < 0.001; Figure 11B), cardiovascular disease (p < 0.001; Figure 11C) or a higher Charlson index (p < 0.005; Figure 11D) are seen to be conditions for significantly worse survival. Table 1. Risk factors at start of PD

special article

| Risk | Cases | Percentage | | |
|---|-------|------------|--|--|
| Ago > 70 | 291 | 24.8 | | |
| Age > 70 Diabetes | 317 | 24.0 27 | | |
| Cardiovascular disease | 451 | 39.4 | | |
| (ICC + Isch. C + Peri. V + Cerebral V.) | 451 | 59.4 | | |
| Heart failure | 226 | 19.3 | | |
| Peripheral V. | 199 | 17 | | |
| n = 1,173 | | | | |
| Charlson index | Cases | Percentage | | |
| | 205 | 44 7 | | |
| Low risk (≥3) | 295 | 41.7 | | |
| Medium risk (4-6) | 226 | 19.3 | | |
| High risk (≥7) | 177 | 25 | | |
| N = 707 (60.3%) | | | | |

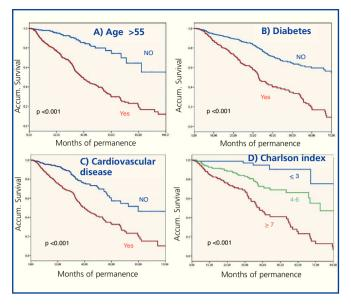


Figure 11. Influence of risk factors on patient survival (log-rank test).

Multivariate model

We used the Cox regression to evaluate the independence of the distinct risk factors to each other and their influence on survival. The significant factors were: *a*) age (treated as a continuous variable), with a Hazard Ratio (HR) of 1.040 (CI 95% of 1.029-1.050), that is, an increase in risk of 4% for each year older; *b*) cardiovascular disease (HR: 1.687; CI 95%: 1.290-2.205), and *c*) diabetes mellitus (HR: 1.905; CI 95%: 1.479-2.455) (Table 2).

DISCUSSION AND COMPARISON TO OTHER REGISTRIES

The use of PD in Andalusia is rare (incidence of 17.5 pat./year/mill. in the current report) if compared to the figures for haemodialysis (HD) in the same community and according to the dialysis and transplant report for 2005 from the Spanish Society of Nephrology (SEN in Spanish) (107 pat./year/mill.).³ This figure of incident patients per year and million inhabitants on PD is similar to the national mean, but lower than autonomous communities such as the Canary

Islands, Cantabria and the Basque Country.³ However, there is a very heterogeneous distribution between provinces that is maintained over time in such a way that provinces like Cádiz and Jaén are above the national mean and in figures similar to the communities mentioned above.

Diabetes mellitus is the second cause of terminal chronic renal failure in PD in Andalusia, and would have been the first had glomerular disease not been considered as a separate entity. This is similar to the Spanish Registry published by the SEN for 2005.³

The percentage of patients included on the kidney transplant waiting list can be considered high and similar to that reported by other Spanish PD registries (Levante Registry). This percentage is higher in Andalusia than that of patients included in HD (data from the CKD Registry of the Community of Andalusia)⁴ and can be explained by the younger population with less comorbidity.

The rate of peritonitis in 2008 in Andalusia was 0.50 episodes/patient/year (one episode every 24 months/patient), a similar incidence to that of previous years. A stability is

Table 2. Cox multivariate regression model

| | В | ST | Wald | gl | Sig. | Exp(B) | CI 95% for Exp(B) | |
|---------------------------|----------|----------|----------|----------|----------|----------|-------------------|----------|
| | Inferior | Superior | Inferior | Superior | Inferior | Superior | Inferior | Superior |
| CVD | 0.523 | 0.137 | 14.586 | 1 | 0.000 | 1.687 | 1.290 | 2.205 |
| Total recodified diabetes | 0.645 | 0.129 | 24.828 | 1 | 0.000 | 1.905 | 1.479 | 2.455 |
| Age | 0.039 | 0.005 | 54.051 | 1 | 0.000 | 1.040 | 1,.029 | 1.050 |

special article

observed, with slight annual increases and decreases in this incidence in the study period (Figure 9). These rates are lower than the maximum admissible rate indicated by the International Peritoneal Dialysis Society Guidelines, which is one episode every 18 months (0.67 per year at risk).⁵ And although the rate of peritonitis depends on the characteristics of the treated population, it is still above what is considered the optimal rate of one episode every 40 to 50 months published by some authors.⁶⁷

The most frequent reasons for leaving the technique are distributed almost evenly in thirds and correspond to patient death, renal transplant and technique failure. This distribution in patient withdrawal coincides with that reported previously by other authors.⁸⁹

The overall survival of PD patients in Andalusia is 44% at 5 years (mean of 60 months and median of 54 months); this overall survival is similar to that published by the majority of Spanish¹⁰ and other European countries^{11,12} registries and is above registries in the USA.¹³ and the Australia–New Zealand registry (ANZDATA).¹⁴ However, mortality is significantly influenced by some of the characteristics of the treated population such as age and comorbidity,¹⁵ which we have also studied.

Firstly, the gross annual mortality rate of the Andalusian PD population was calculated with the aim of comparing it to those published by the SEN's Spanish Registry of Dialysis and Transplant,¹⁶ observing similar values between PD in Andalusia and SEN, with a tendency to lesser mortality in the last 5 years (Figure 12).

The annual mortality rates of PD (Andalusia and SEN) are lower than those reported by the SEN for HD in the same periods. However, these analyses are not adjusted to comorbidity, and this difference may be explained by the lower age and lesser comorbidity of patients on PD.

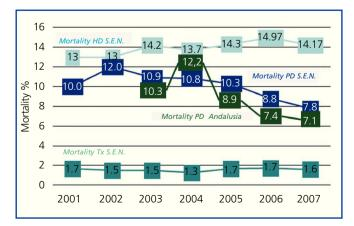


Figure 12. Comparison of gross annual mortality rates: HD, PD and TX according to the Spanish Registry of the SEN and of PD in Andalusia.

In this study a multivariate adjustment has been made through the construction of a Cox regression model to evaluate the influence of comorbidity and age on the survival of PD patients in Andalusia. In our population, as previously described by other authors,¹⁷⁻¹⁹ the principal independent factors for the patient's prognosis are age and comorbidity derived from cardiovascular disease and diabetes mellitus present before the start of renal replacement treatment.

Acknowledgements

We are grateful to the technicians of the Regional Transplant Coordination Office of Andalusia, especially to César Remón García, computer technician with INDRA, for his collaboration in the programming and maintenance of the Database.

REFERENCES

- Fried L, Bernardini J, Piraino B. Charlson comorbidity index as a predictor of outcomes in incident peritoneal dialysis patients. Am J Kidney Dis 2001;37:337-42.
- Beddhu S, Bruns FJ, Saul M, Seddon P, Zeidel ML. A simple comorbidity scale predicts clinical outcomes and costs in dialysis patients. Am J Med 2000;108:609-13.
- Arrieta J, Gutiérrez Ávila G, Moreno Alía I, Sierra Yébenes N, Estébanez C, Olmos Linares AM, et al. Informe de Situación de Diálisis y Trasplante en España, 2005. Nefrologia 2008;28(2):151-8.
- Castro de la Nuez P, Alonso Gil M, Muñoz Terol JM, et al. Informe 2007 modulo básico. Subsistema de Insuficiencia Renal Crónica. Dirección General de atención especilalizada. Coordinación autonómica de Trasplante. Servicio Andaluz de Salud. Consejería de Salud. Junta de Andalucía. ISBN; 978-84-691-8442-4. Edition 2008.
- Piraino B, Bailie GR, Bernardini J, et al. Peritoneal dialysis related infections recommendations: 2005 update. Perit Dial Int 2005;25:107-31.
- Li PK, Law MC, Chow KM, Chan WK, Szeto CC, Cheng YL, et al. Comparison of clinical outcome and ease of handling in two double-bag systems in continuous ambulatory peritoneal dialysis: a prospective, randomized, controlled, multicenter study. Am J Kidney Dis 2002;40(2):373-80.
- Kim DK, Yoo TH, Ryu DR, Xu ZG, Kim HJ, Choi KH, et al. Changes in causative organisms and their antimicrobial susceptibilities in CAPD peritonitis: a single center's experience over one decade. Perit Dial Int 2004;24:424-32.
- 8. Davies SJ, Phillips L, Griffiths AM, et al. What really happens to people on long-term peritoneal dialysis? Kidney Int 1998;54(6):2207-17.
- 9. Ram G. Peritoneal Dialysis in the 21st Century: An Analysis of Current Problems and Future developments. J Am Soc Nephrol 2002;13:S104-S16.
- Antolín A, Miguel A, Pérez J, Gómez C, Zurriaga O, Blasco MJ, et al. Análisis de la supervivencia en diálisis: Hemodiálisis vs diálisis peritoneal y la importancia de la comorbilidad. Nefrologia 2002;22(3):253-61.

- Termorshuizen F, Korevaar JC, Dekker FW, Van Manen JG, Boeschoten EW, Krediet RT. Hemodialysis and peritoneal dialysis: comparison of adjusted mortality rates according to the duration of dialysis: analysis of the Netherlands Cooperative Study on the Adequacy of Dialysis 2. J Am Soc Nephrol 2003;14:2851-60.
- 12. Heaf JG, Lokkegaard H, Madsen M. Initial survival advantage of peritoneal dialysis relative to haemodialysis. Nephrol Dial Transplant 2002;17:112-7.
- Vonesh EF, Snyder JJ, Foley RN, Collins AJ. Mortality studies comparing peritoneal dialysis and hemodialysis: What do they tell us? Kidney Int 2006;70:S3-S11.
- McDonald SP, Mark RMI, Johnson DW, Polkinghorne KR. Relationship between Dialysis Modality and Mortality. J Am Soc Nephrol 2009;20:155-63.
- 15. Van Manen JG, Van Dijk PCW, Stel VS, Dekker FW, Cléries M, Con-

te F, et al. Confounding effect of comorbidity in survival studies in patients on renal replacement therapy. Nephrol Dial Transplant 2007;22:187-95.

- 16. Registro Nacional de Diálisis y Trasplante de la Sociedad Española de Nefrologia. pp; 21. Report 2007. http://www.senefro.org
- Davies SJ, Phillips L, Naish PF, Russell GI. Quantifyng comorbidity in peritoneal dialysis patients and its relationship to other predictors of survival. Nephrol Dial Transplant 2002;17:1085-92.
- Van Manen JG, Korevaar JC, Dekker FW, Boeschoten EW, Bossuyt PM, Krediet RT. NECOSAD Study Group. How to adjust for comorbidity in survival studies in ESRD patients: a comparison of different indices. Am J Kidney Dis 2002;40:82-9.
- Miskulin DC, Meyer KB, Martin AA, Fink NE, Coresh J, Powe NR, et al. Comorbidity and its change predict survival in incident dialysis patients. Am J Kidney Dis 2003;41:141-61.